VOC C Adaptive Architectural Lighting Systems



Spec Guide DoubleBox | Ceiling Cable | 107



Direct/indirect lighting for ambient, open office, conference room and wall wash applications.



DoubleBox, direct/indirect

Benefits & Features

Minimal Profile, Robust Design Rectangular profile, 2.48 in x 1.14 in.


Superior Light Quality & Performance


Output up to 2972 lm/ft (HO), 131 lm/W (HO). 90 CRI static & tunable white 2200K - 5000K. Custom ranges available upon request.

High Performance Optics Break through Batwing lens designed for excellent fixture to fixture spacing.

Better Optics & Beam Control

Options of Batwing, FlyWing, black or white baffle, diffuse lens and narrow optics for ambient, grazing or wall wash..





Small Round Canopy

Integral Power, Continuous System

DoubleBox™ | Ceiling Cable | 107 • Page 1 of 14

DoubleBox | Ceiling Cable | 107 Spec Guide

Build Your Specification

Limited Warranties up to 20 years.

ZZ Other (please specify) LLLC Luminaire Level Lighting Controls

Standard 5 Year Limited Warranty. See details **here**. Contact factory for options on

107-DB	01				CC	4 4
System & Rail Type	-			Rail Length 24 24" (610mm) 36 36" (914mm) 48 48" (1219mm) 60 60" (1524mm) 72 72" (1820mm) 96 96" (2438mm) ZZ Other rail length or layout (please specify) See_Rail Length Chart for more details. ▲ Custom lengths may result in light gaps on the fixture. See <u>Rail Length Chart</u> for more details.	Mounting CC Ceiling Cable	Cable Length Field adjustable. 48 48" cable (1210mm) 96 96" cable (2438mm) ZZ Other (please specify
						4 4
Power Location Integral Power 1 IP Integral Power Specify mounting a example: 2R25, 4F Mounting Option 2R Small Round C 4R Large Round C	and harness length code 225 etc. Wire Harness anopy 10 10' (3.048m) V	ire Harness Vire Harness Vire Harness	AT 0-10V, 0.1 AD DALI, 0.1' AX DMX, 100 AH Hi-lume 1 Black Tec AH2 ELV 1% 2 Phase) Optimized Power Add '0' to power example: AE0, 4 VodeNODE Add 'N' to power Add 'ON' to po	0% Dimming 1% Dimming % Dimming -0% Dimming % EcoSystem, Soft On / Fade to hnology, LDE ¹ -wire (Forward and Reverse r	Voltage 1 120V 2 120V - 277V X Not Yet Specified	Emergency Power 0 No Emergency Power 22 Emergency Power (specify requirements)
Z						
LED Type Z Zipper Board	Lumen Output LO Low Output SO Standard Output HO High Output ZZ Other (please specify) See IES Files page for details. See Power Guide for driver features & limitations.		< < <	Optics Zipper Board™ (Z) G12 120° Batwing, up D G1WB 120° Batwing, up W G1BB 120° Batwing, up B G1S1 120° Batwing, up 44 G1S2 120° Batwing, up 44 G1S2 120° Batwing, up 66 G1A1 120° Batwing, up 12 G1G2 120° Batwing, up 12	/hite Baffle, down lack Baffle, down 0° Symmetric, down 0° Symmetric, down 5° Asymmetric, down	Sensors 0 None ZZ Sensor (specify requirements)
Finish AL Clear Anodize WH White Powde BL Black Anodiz	er Coat 9 9' 18/3 Co	rd and Plug 4		NOTES & LIMITATIONS ¹ Integral Power (IP) is not availab ² Optimized Power is not availab ³ VodeNODE enclosure is not av	le with Hi-lume 1% EcoSys	tem (AHO) Power Type.

- 4 9' 18/3 Cord and Plug only available with Remote Power (RP).
 - ⁵ Chicago Plenum not applicable for wall arm mounting.

Listed to UL standards for damp location by a Nationally Recognized Testing Laboratory (NRTL) recognized by OSHA. Certain limitations exist for each Certification. Contact factory for verification.



DoubleBox[™] | Ceiling Cable | 107 • Page 2 of 14

Applications

General Interior, Open Office, and Conference Room





Square Inc, San Francisco, CA



PCH Innovation, San Francisco, CA



Libbie Mill Library, Richmond, VA



-

 $\mathsf{DoubleBox}^{\texttt{TM}}$ | Ceiling Cable | 107 • Page 3 of 14


Applications

General Interior, Open Office, and Conference Room





Open Office: rendering.







DECLARE

International Living Future Institute (ILFI)



All Vode Lighting linear light fixtures proudly carry the Red List Approved designation.



Vode Adaptive Architectural Lighting Systems Vode Lighting LLC

Final Assembly: Sonoma, California, US Life Expectancy: 10+ Year(s) End of Life Options: Recyclable (100%)

Ingredients:

Steel; Anodized Aluminum (6063-T5 Alloy); Small Electrical Component (RoHS); Copper; Fluorinated Ethylene Propylene (masterbatch); Polymethyl methacrylate (PMMA); Stainless Steel; Polyoxymethylene Copolymer (POM); Styrene-butadiene polymer, hydrogenated; Poly(methyl methacrylate/butyl acrylate/styrene) (PMMA/BA/S); Styrene/butadiene copolymer; Distillates; Polypropylene; Calcium carbonate; Polycarbonate; EVA Copolymer; Methyl methacrylate (MMA); Polyphenylene Oxide; Brass; Tin, Organic

Living Building Challenge Criteria: Compliant

I-13 Red List:

LBC Red List Free
LBC Red List Approved
Declared

% Disclosed: 100% at 100ppm VOC Content: Not Applicable

I-10 Interior Performance: Not Applicable I-14 Responsible Sourcing: Not Applicable

VDE-0001 EXP. 01 FEB 2026 Original Issue Date: 2018

INTERNATIONAL LIVING FUTURE INSTITUTE™ living-future.org/declare

Click here to learn more: International Living Future Institute

TM65NA

CIBSE & ASHRAE on Embodied Carbon

Vode recognizes TM65NA as the highest standard for understanding the embodied carbon of our fixtures.

Developed with ASHRAE, it adapts CIBSE's TM65 for North America, ensuring accurate regional assessments. It must be used alongside TM65 and follows TM65LA's framework.

System: 107 | DoubleBox | CC Embodied Carbon (kg CO₂e): 60.38*

*Note: Embodied Carbon, expressed in kilograms of CO₂e is calculated using a 48" fixture **and includes the LED driver**.



Click here to learn more CIBSE, ASHRAE.

BAA X BABA

Buy American Act / Build America & Buy America Act Compliance

Vode is dedicated to supporting domestic manufacturing and ensuring compliance with BAA and BABA requirements.

Given the complexity of our products, we recommend reaching out to **vodecares@vode.com** for confirmation regarding compliance for your specific project.



Click here to learn more: US Department of Commerce

DoubleBox™ | Ceiling Cable | 107 • Page 5 of 14

DoubleBox | Ceiling Cable | 107 Spec Guide

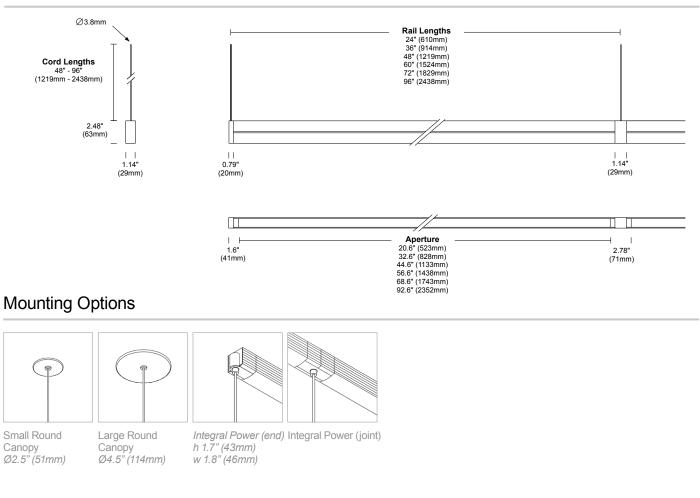
Structure

Rail Length	24" (610mm) - 96" (2438mm). Modified lengths available. See Rail Length Chart for more details.
Rail Dimension	2.48" x 1.14" (63mm x 29mm) x length.
Construction / Finish	Extruded and machined 6063 aluminum. Clear anodized, black anodized, white painted and non-standard finishes available.
Mounting	Ceiling mount to jbox or integral power driver housing.
Cable Length	48" (1219mm) and 96" (2438mm) available. Field adjustable. Non-standard cable lengths available.
System Run Length	24" (610mm) minimum. Unlimited maximum.
Operating Temperature	32°F to 104°F (0°C to 40°C).
Humidity	0-85%, non-condensing.
System Weight	1.22lbs per ft (0.56kg per 305mm) Remote Power supply and mounting hardware not included.

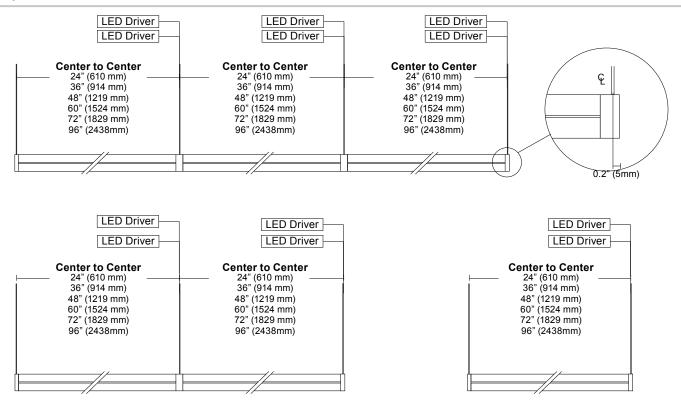
Materials

LED Board Construction	Aluminum core PCB, black LCP connectors, RoHS compliant.
Lens	High-impact extruded acrylic glass (PMMA).
Baffle	6063 aluminum, RoHS compliant painted finish.
Suspension Cable	Ø3.8mm, 22/2 AWG, PVC or TPE and RoHS compliant (PVC free in 2020).
Power Cable	Ø4mm, 18/2 AWG, Plenum (CMP) rated semi-rigid PVC or FEP, flame tested UL-910 (PVC free in 2020).
Cable Connectors	Unfilled black nylon, rated UL 94 V-0, halogen free, PVC or FEP overmold, RoHS compliant (PVC free in 2020).
Remote Linear Power Housing (RLP)	20.7" x 2.375" x 2.53", 0.054" formed Galvanized Steel.
Remote Brick Power Housing (RBP)	4.32" x 3.37" x .078" Galvanized Steel mounting plate.

Dimensions



Layout



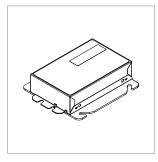
Corner and Shapes Available (Square, Rectangle, L-Shape, U-Shape, ZigZag) See Guide for details.

Power and Controls

Power Type	Class 2 (<60V output) constant current driver.
Dimming Controls	Dimming (0.1%, 1%), 0-10V, DALI, DMX, Hi-lume 1% are available. See Power Guide for details.
Input Voltage	120V - 277V, 50/60hz.
Power Location	Integral or remote power. Maximum remote distance up to 100' (30.5m) depending on driver selection. See Power Guide for details.

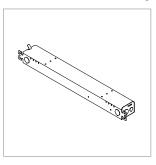
Vode power locations fall into two categories: integral and remote. Remote power is locating the power supply away from the fixture. Remote power comes in two housing styles: brick style and linear style. Consult *Power Guide* to determine which type you will receive. Integral power is locating the power supply into the lighting fixture or mounting.

Remote Brick Power Housing



Supplied for some remote power applications. One remote power supply housing is supplied for each rail. Provided driver mounting plate fits standard 4" metal, square J-Boxes with a minimum volume of 21 in³ (J-Box not provided). See **Tech Sheet** for details.

Remote Linear Power Housing



One remote power supply housing is supplied with each power supply. All Vode linear remote drivers come in a 0.054" (0.8mm) formed galvanized steel power supply housing with five (5) knockouts: (4) 1-1/8", (1) 7/8" and (1) 9/16". Accommodates standard linear power supplies. See **Tech Sheet** for details.

Integral Power



Houses integral power supply. Direct conduit feed is recommended, but integral power supply housing will mount to any standard North America 4" j-box. Mounts to most surfaces. Blocking is recommended at all arm junctions. See **Tech Sheet** for details.

Wire Harness



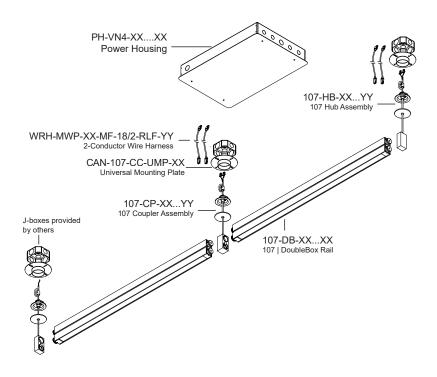
Wire harness connects driver to rail section. Lengths of 10' (3.0m) & 25' (7.6m) with snap-lock connectors for quick and easy installation. Multiple harnesses may be combined for lengths up to 100' (30.5m). See **Tech Sheet** for details.

DoubleBox™ | Ceiling Cable | 107 • Page 7 of 14

Power and Controls

Flexible 1 to 1 power

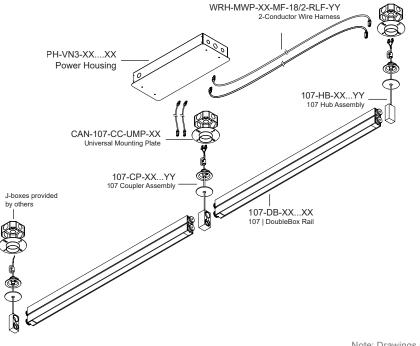
For Flexible 1 to 1 Power, Vode supplies one single output driver per fixture, allowing each fixture to be controlled independently. Direct/Indirect fixtures are supplied with two single output drivers, allowing the direct and indirect lighting to be controlled independently. Consult *Power Guide* to determine which type you will receive.



Optimized Power

To optimize power, Vode configures specifications with drivers that have 2 or 4 outputs. Depending on system configurations and power requirements, up to 4 fixtures can be powered from a 4-output driver. Consult *Power Guide* to determine which type you will receive.

IMPORTANT: Each fixture will still require individual wire harnesses, as shown below.



DoubleBox™ | Ceiling Cable | 107 • Page 8 of 14

Note: Drawings not to scale, for reference only.

Finish

Clear Anodized Finish



Clear Anodized Rail, White Canopy/Clear Anodized Integral Power, White Cable Black Anodized Finish



Black Rail, Black Canopy/Integral Power, Black Cable

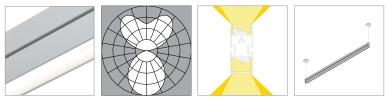


White Rail, White Canopy/Integral Power, White Cable

Performance | Zipper Board Optics

Zipper Board Optics design has 72 diodes per foot (305mm).

120° Batwing, up | Diffuse, down (G12)



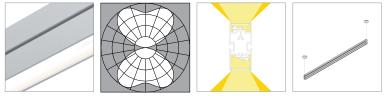
L80 >60,000 hours

	90 CRI (90min., 96 avg				
Low Output (LO)	2700K	3000K	3500K	4000K	
Efficacy - Lumens per Watt	87	90	92	93	
Lumens per foot (305mm)	597	616	629	635	
Watts per foot (305mm)	6.9	6.9	6.9	6.9	
Standard Output (SO)	2700K	3000K	3500K	4000K	
Efficacy - Lumens per Watt	100	104	106	107	
Lumens per foot (305mm)	1194	1232	1257	1270	
Watts per foot (305mm)	12.0	12.0	12.0	12.0	
High Output (HO)	2700K	3000K	3500K	4000K	
Efficacy - Lumens per Watt	93	96	98	99	
Lumens per foot (305mm)	2269	2341	2389	2413	
Watts per foot (305mm)	24.6	24.6	24.6	24.6	

DoubleBox[™] | Ceiling Cable | 107 • Page 9 of 14

Zipper Board Optics design has 72 diodes per foot (305mm).

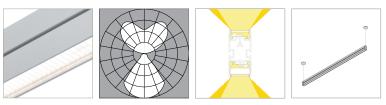
120° Batwing, up | 120° Flywing, down (G1G2)



L80 >60,000 hours

	90 CRI (90min., 96 avg.)				
Low Output (LO)	2700K	3000K	3500K	4000K	
Efficacy - Lumens per Watt	95	97	99	100	
Lumens per foot (305mm)	649	669	683	690	
Watts per foot (305mm)	6.9	6.9	6.9	6.9	
Standard Output (SO)	2700K	3000K	3500K	4000K	
Efficacy - Lumens per Watt	109	112	115	116	
Lumens per foot (305mm)	1297	1338	1366	1379	
Watts per foot (305mm)	12.0	12.0	12.0	12.0	
High Output (HO)	2700K	3000K	3500K	4000K	
Efficacy - Lumens per Watt	101	104	106	107	
Lumens per foot (305mm)	2465	2543	2594	2620	
Watts per foot (305mm)	24.6	24.6	24.6	24.6	

120° Batwing, up | White Baffle, down (G1WB)




L80 >60,000 hours

	90 CRI (90min., 96 avg.)				
Low Output (LO)	2700K	3000K	3500K	4000K	
Efficacy - Lumens per Watt	75	77	79	80	
Lumens per foot (305mm)	513	529	540	545	
Watts per foot (305mm)	6.9	6.9	6.9	6.9	
Standard Output (SO)	2700K	3000K	3500K	4000K	
Efficacy - Lumens per Watt	86	89	91	92	
Lumens per foot (305mm)	1026	1058	1080	1090	
Watts per foot (305mm)	12.0	12.0	12.0	12.0	
High Output (HO)	2700K	3000K	3500K	4000K	
Efficacy - Lumens per Watt	80	82	84	85	
Lumens per foot (305mm)	1948	2010	2051	2072	
Watts per foot (305mm)	24.6	24.6	24.6	24.6	

Zipper Board Optics design has 72 diodes per foot (305mm).

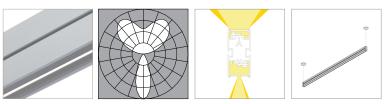
120° Batwing, up | Black Baffle, down (G1BB)



L80 >60,000 hours

	90 CRI (90min., 96 avg.)				
Low Output (LO)	2700K	3000K	3500K	4000K	
Efficacy - Lumens per Watt	62	64	65	66	
Lumens per foot (305mm)	424	437	446	451	
Watts per foot (305mm)	6.9	6.9	6.9	6.9	
Standard Output (SO)	2700K	3000K	3500K	4000K	
Efficacy - Lumens per Watt	71	74	75	76	
Lumens per foot (305mm)	848	875	893	901	
Watts per foot (305mm)	12.0	12.0	12.0	12.0	
High Output (HO)	2700K	3000K	3500K	4000K	
Efficacy - Lumens per Watt	66	68	70	70	
Lumens per foot (305mm)	1611	1662	1696	1713	
Watts per foot (305mm)	24.6	24.6	24.6	24.6	

120° Batwing, up | 40° Symmetric, down (G1S1)



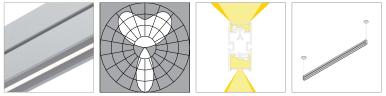
L80 >60,000 hours

	90 CRI (90min., 96 avg.)				
Low Output (LO)	2700K	3000K	3500K	4000K	
Efficacy - Lumens per Watt	67	69	70	71	
Lumens per foot (305mm)	456	471	480	485	
Watts per foot (305mm)	6.9	6.9	6.9	6.9	
Standard Output (SO)	2700K	3000K	3500K	4000K	
Efficacy - Lumens per Watt	77	79	81	82	
Lumens per foot (305mm)	912	941	961	970	
Watts per foot (305mm)	12.0	12.0	12.0	12.0	
High Output (HO)	2700K	3000K	3500K	4000K	
Efficacy - Lumens per Watt	71	73	75	76	
Lumens per foot (305mm)	1734	1788	1825	1843	
Watts per foot (305mm)	24.6	24.6	24.6	24.6	

DoubleBox™ | Ceiling Cable | 107 • Page 11 of 14

Zipper Board Optics design has 72 diodes per foot (305mm).

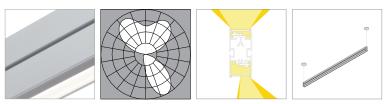
120° Batwing, up | 60° Symmetric, down (G1S2)



L80 >60,000 hours

	90 CRI (90min., 96 avg.)				
Low Output (LO)	2700K	3000K	3500K	4000K	
Efficacy - Lumens per Watt	74	76	77	78	
Lumens per foot (305mm)	504	520	530	536	
Watts per foot (305mm)	6.9	6.9	6.9	6.9	
Standard Output (SO)	2700K	3000K	3500K	4000K	
Efficacy - Lumens per Watt	85	87	89	90	
Lumens per foot (305mm)	1007	1039	1061	1071	
Watts per foot (305mm)	12.0	12.0	12.0	12.0	
High Output (HO)	2700K	3000K	3500K	4000K	
Efficacy - Lumens per Watt	79	81	83	83	
Lumens per foot (305mm)	1914	1975	2015	2035	
Watts per foot (305mm)	24.6	24.6	24.6	24.6	

120° Batwing, up | 85° Asymmetric, down (G1A1)



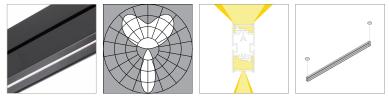
L80 >60,000 hours

	90 CRI (90min., 96 avg.)				
Low Output (LO)	2700K	3000K	3500K	4000K	
Efficacy - Lumens per Watt	74	76	78	79	
Lumens per foot (305mm)	508	524	534	540	
Watts per foot (305mm)	6.9	6.9	6.9	6.9	
Standard Output (SO)	2700K	3000K	3500K	4000K	
Efficacy - Lumens per Watt	85	88	90	91	
Lumens per foot (305mm)	1015	1047	1069	1079	
Watts per foot (305mm)	12.0	12.0	12.0	12.0	
High Output (HO)	2700K	3000K	3500K	4000K	
Efficacy - Lumens per Watt	79	82	83	84	
Lumens per foot (305mm)	1929	1990	2031	2051	
Watts per foot (305mm)	24.6	24.6	24.6	24.6	

DoubleBox™ | Ceiling Cable | 107 • Page 12 of 14

Zipper Board Optics design has 72 diodes per foot (305mm).

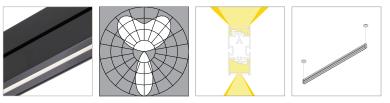
120° Batwing, up | 40° Symmetric, down, black finish (G1S1-BL)



L80 >60,000 hours

	90 CRI (90min., 96 avg.)				
Low Output (LO)	2700K	3000K	3500K	4000K	
Efficacy - Lumens per Watt	61	63	64	65	
Lumens per foot (305mm)	419	432	441	445	
Watts per foot (305mm)	6.9	6.9	6.9	6.9	
Standard Output (SO)	2700K	3000K	3500K	4000K	
Efficacy - Lumens per Watt	71	73	74	75	
Lumens per foot (305mm)	838	864	882	891	
Watts per foot (305mm)	12.0	12.0	12.0	12.0	
High Output (HO)	2700K	3000K	3500K	4000K	
Efficacy - Lumens per Watt	65	67	69	70	
Lumens per foot (305mm)	1592	1642	1676	1693	
Watts per foot (305mm)	24.6	24.6	24.6	24.6	

120° Batwing, up | 60° Symmetric, down, black finish (G1S2-BL)

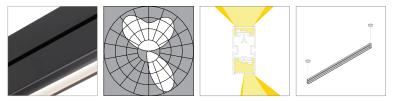


L80 >60,000 hours

	90 CRI (90min., 96 avg.)				
Low Output (LO)	2700K	3000K	3500K	4000K	
Efficacy - Lumens per Watt	64	66	67	68	
Lumens per foot (305mm)	435	449	458	463	
Watts per foot (305mm)	6.9	6.9	6.9	6.9	
Standard Output (SO)	2700K	3000K	3500K	4000K	
1 ()					
Efficacy - Lumens per Watt	73	76	77	78	
Lumens per foot (305mm)	870	898	916	925	
Watts per foot (305mm)	12.0	12.0	12.0	12.0	
High Output (HO)	2700K	3000K	3500K	4000K	
Efficacy - Lumens per Watt	68	70	71	72	
Lumens per foot (305mm)	1653	1706	1740	1758	
Watts per foot (305mm)	24.6	24.6	24.6	24.6	

Zipper Board Optics design has 72 diodes per foot (305mm).

120° Batwing, up | 85° Asymmetric, down, black finish (G1A1-BL)



L80 >60,000 hours

	90 CRI (90min., 96 avg.)				
Low Output (LO)	2700K	3000K	3500K	4000K	
Efficacy - Lumens per Watt	69	71	73	73	
Lumens per foot (305mm)	472	487	497	502	
Watts per foot (305mm)	6.9	6.9	6.9	6.9	
	07001/	00001/	05001/	(000)(
Standard Output (SO)	2700K	3000K	3500K	4000K	
Efficacy - Lumens per Watt	80	82	84	85	
Lumens per foot (305mm)	945	975	995	1004	
Watts per foot (305mm)	12.0	12.0	12.0	12.0	
High Output (HO)	2700K	3000K	3500K	4000K	
Efficacy - Lumens per Watt	74	76	78	78	
Lumens per foot (305mm)	1795	1852	1890	1908	
Watts per foot (305mm)	24.6	24.6	24.6	24.6	

Copyright © 2025 Vode Lighting LLC. All rights reserved. Vode, the Vode logo, BoxRail, FlyWing, MicroBaffle, Button Board, Zipper Board, Zero Canopy, Zero Block, VodeNODE and other names are either registered trademarks or trademarks of Vode Lighting LLC in the United States and may be registered in other countries. All other trademarks listed herein belong to their respective owners. Due to ongoing innovation, specification details may change without notice.